DIMENSIONAL SPECIFIC ATIONS LEADED BRASS BARSTOCK FITTINGS**

COUPLING

Part #	Size (IN.)	Approx. Net WT. (LB.)	A	В
BS111-02	1/8	0.02	1.00	0.63
BS111-04	1/4	0.04	1.13	0.75

REDUCING COUPLING

Part #	Size (IN.)	Approx. Net WT. (LB.)	E	F
BS112-0402	1/4 X 1/8	0.04	1.13	0.75
BS112-0602	3/8 X 1/8	0.07	1.19	0.88
BS112-0604	3/8 X 1/4	0.06	1.19	0.88


EXTENSION PIECE

Part #		Approx. Net WT. (LB.)	
BS232-04	1/4	0.09	



311
4







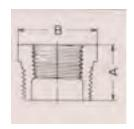


DIMENSIONAL SPECIFICATIONS LEADED BRASS BARSTOCK FITTINGS**

HEX HEAD BUSHING

Part #	Size (IN.)	Approx. Net WT. (LB.)	A	В
BS114-0402	1/4 X 1/8	0.02	0.67	0.63
BS114-0602	3/8 X 1/8	0.05	0.75	0.69
BS114-0604	3/8 X 1/4	0.04	0.75	0.69
BS114-0802	1/2 X 1/8	0.09	0.81	0.88
BS114-0804	1/2 X 1/4	0.08	0.81	0.88
BS114-0806	1/2 X 3/8	0.06	0.81	0.88
BS114-1202	3/4 X 1/8	0.16	0.94	1.06
BS114-1204	3/4 X 1/4	0.18	0.94	1.06
BS114-1206	3/4 X 3/8	0.15	0.94	1.06
BS114-1208	3/4 X 1/2	0.11	0.94	1.06
BS114-1612	1 X 3/4	0.22	1.06	1.38





FACE BUSHING

Part #	Size (IN.)	Approx. Net WT. (LB.)	
BS115-0402	1/4 X 1/8	0.01	
BS115-0602	3/8 X 1/8	0.02	
BS115-0604	3/8 X 1/4	0.02	
BS115-0804	1/2 X 1/4	0.05	
BS115-0806	1/2 X 3/8	0.03	
BS115-1206	3/4 X 3/8	0.06	
BS115-1208	3/4 X 1/2	0.05	



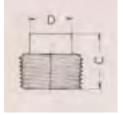


DIMENSIONAL SPECIFICATIONS LEADED BRASS BARSTOCK FITTINGS**

SQUARE HEAD SOLID PLUG

Part #	Size (IN.)	Approx. Net WT. (LB.)	С	D
BS117A-02	1/8	0.02	0.69	0.28
BS117A-04	1/4	0.04	0.69	0.38
BS117A-06	3/8	0.06	0.82	0.44
BS117A-08	1/2	0.12	0.94	0.56





HEX HEAD PLUG

Part #	Size (IN.)	Approx. Net WT. (LB.)	В	E
BS117H-02	1/8	0.02	0.44	0.63
BS117H-04	1/4	0.03	0.63	0.75
BS117H-06	3/8	0.05	0.69	0.88
BS117H-08	1/2	0.08	0.88	0.94
BS117H-12	3/4	0.14	1.06	1.06

SLOTTED HEAD PLUG

Part #	Size (IN.)	Approx. Net WT. (LB.)	
BS117S-02	1/8	0.01	
BS117S-04	1/4	0.02	
BS117S-06	3/8	0.04	









DIMENSIONAL SPECIFICATIONS LEADED BRASS BARSTOCK FITTINGS**

HEX COUNTERSUNK PLUG

Part #	Size (IN.)	Approx. Net WT. (LB.)	Hex	Length
BS118HC-02	1/8	0.01	0.19	0.30
BS118HC-04	1/4	0.02	0.25	0.45
BS118HC-06	3/8	0.03	0.31	0.45
BS118HC-08	1/2	0.07	0.38	0.60



HEX LOCKNUT

Part #	Size (IN.)	Approx. Net WT. (LB.)	
BS119-02	1/8	0.02	
BS119-04	1/4	0.04	
BS119-08	3/8	0.04	



CAP

Part #	Size (IN.)	Approx. Net WT. (LB.)	С	F
BS116-02	1/8	0.03	0.69	0.63
BS116-04	1/4	0.02	0.69	0.75



